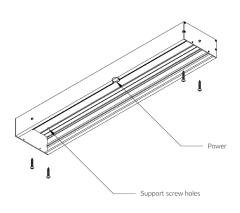
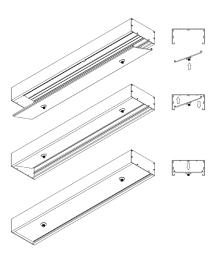


__



Remove the lid from the canopy.

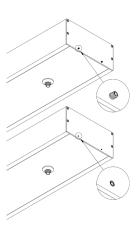
3



Mount the canopy to the ceiling and connect the power.

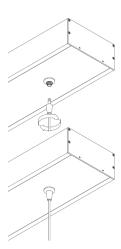






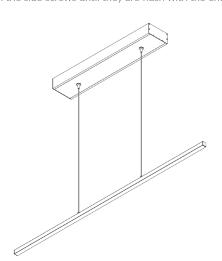
Replace the lid.

5



Tighten the side screws until they are flush with the end caps.





Insert the connector in the hole and screw the cap until the pendant is firmly secured (ensure correct polarity).